During assembly, hand tighten screws only. When all screws are in place, then tighten completely.

С

## Assembly Instructions Low Back Office Chair





A (1 pc)



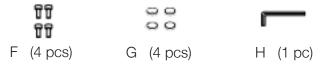
B (1 pc)

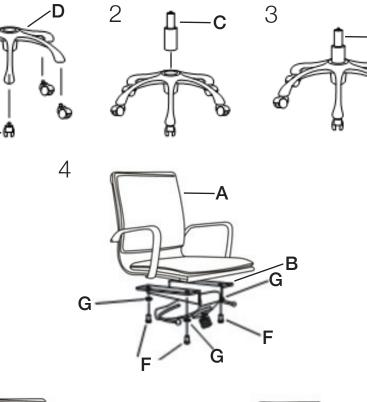












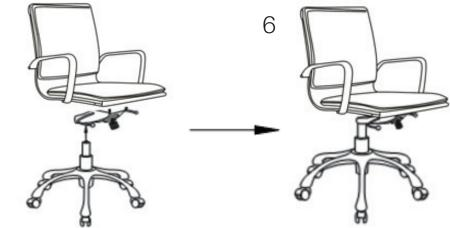
1

ൃർ

Е

5

C (1 pc)



PLEASE NOTE: Check that you have received all components and hardware before assembling. If you are missing any parts, contact your retailer or fax.