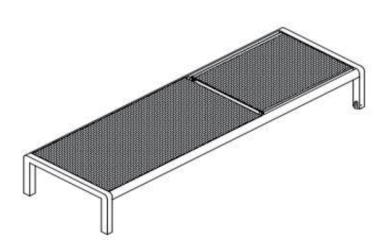
Assembly Instructions

Caution : You must read this before you proceed

Chaise Lounge



CAUTION : This Lounge is NOT a TOY. Keep your child / children at bay during the assembly process.

| Parts List | | | | |
|------------|---------|--------------|--|--|
| Label | Picture | Description | | |
| A | | Front Leg | | |
| В | | Seat Panel | | |
| С | | Back Leg | | |
| Hardware | | | | |
| Label | Picture | Description | | |
| | | Bolt·M6*20MM | | |

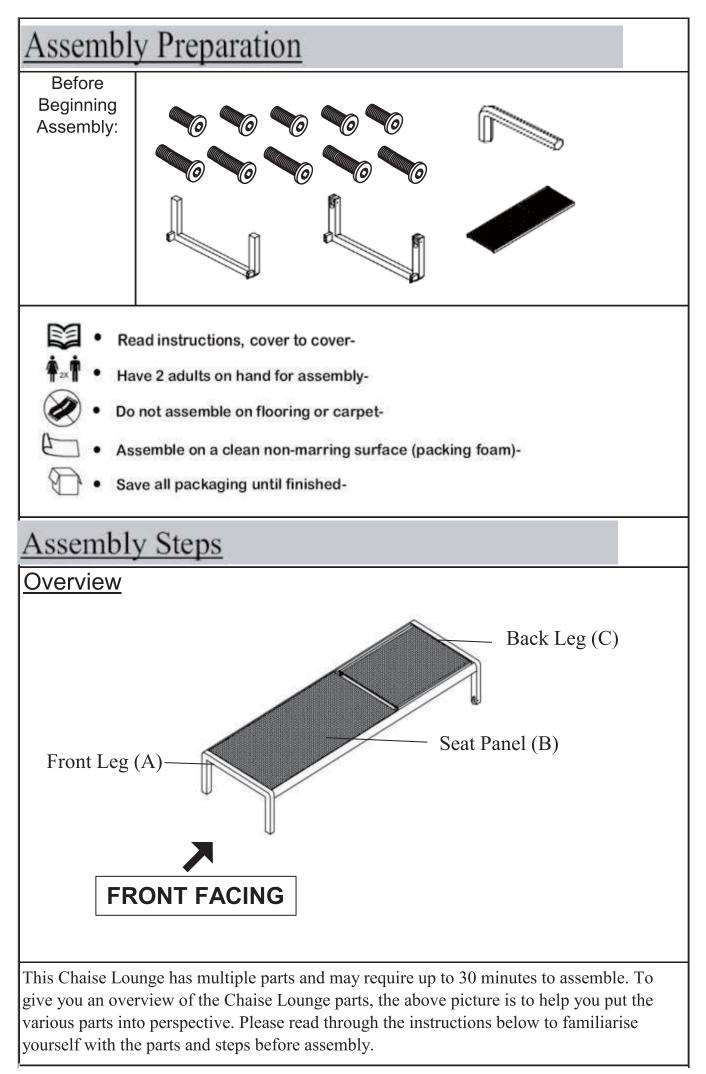
| Label | Picture | Description | QTY |
|-------|---------|--------------|-----|
| (1) | | Bolt:M6*20MM | 5 |
| 2 | | Bolt:M6*25MM | 5 |
| 3 | | Allen Key | 1 |

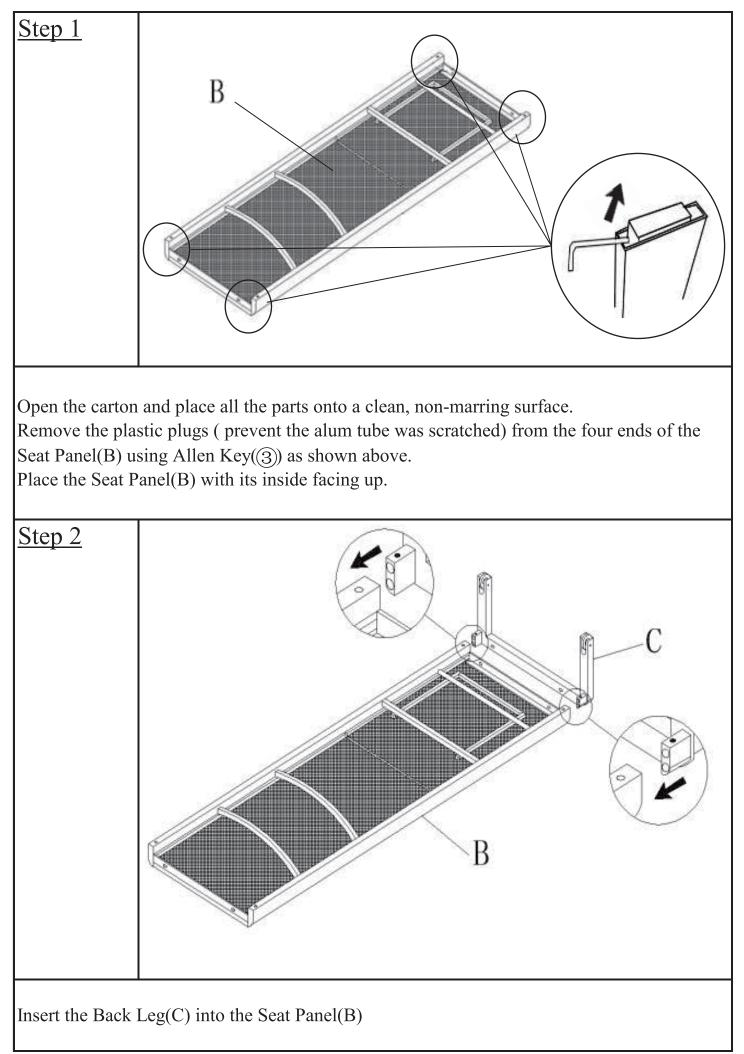
QTY

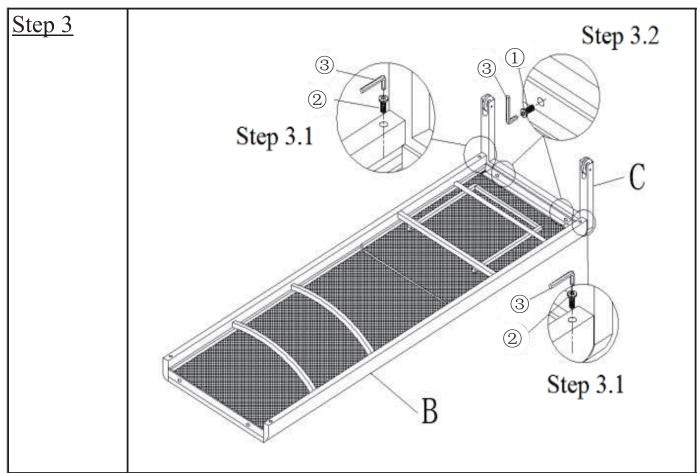
1

1

1



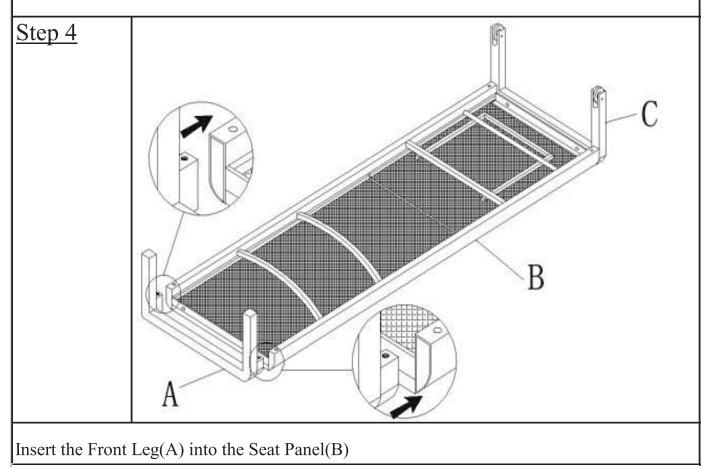


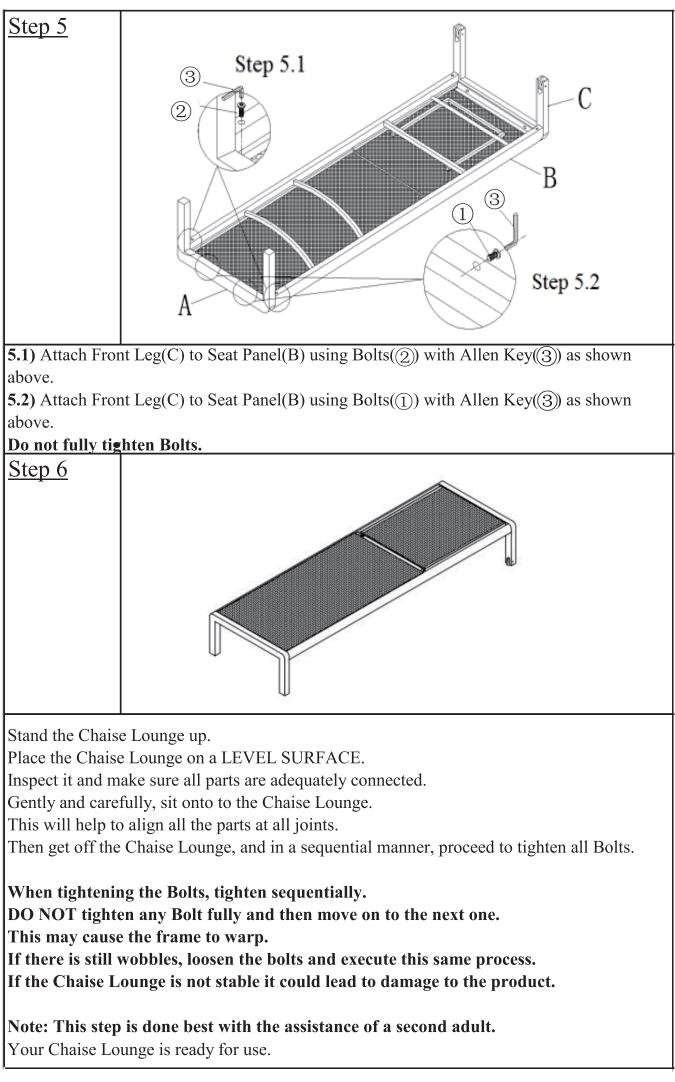


3.1) Attach the Back Leg(C) to the Seat Panel(B) using Bolts(2) with Allen Key(3) as shown above.

3.2) Attach the Back Leg(C) to the Seat Panel(B) using Bolts((1)) with Allen Key((3)) as shown above.

Do not fully tighten Bolts.





| Care & Maintenance | | | |
|---|---|--|--|
| O Do n | ot put hot items directly on furniture surface | | |
| 🛇 🦳 🔹 Do no | t clean furniture with harsh cleansers or polish. | | |
| | tain the longest lifespan of your outdoor prodcts, minimizing exposure to direct ht is recommended. | | |
| 🛇 🏋 🔹 Child | ren should not climb or jump on the furniture. | | |
| 🛇 🤌 🔹 Don | ot write on furniture without a padded barrier to protect the surface. | | |
| 🗸 🔿 🎴 length | tain the longest lifespan of your outdoor products, avoid extended and ny exposure to rain, snow, and direct sunshine. Whenever possible cover the ct and /or place under patio or awnings. | | |
| Not fo | or commercial use. For residential use only . | | |
| Stain | s may be removed with mild soap solution and damp cloth. | | |
| ✓ ◯ ● Dust and pick-up spills using a clean, non-colored, lint-free cloth . | | | |

Questions & Answers about Proposition 65

• What is Proposition 65?

Proposition 65 requires businesses to provide warnings to Californians about significant exposures to chemicals that cause cancer, birth defects or other reproductive harm. These chemicals can be in the products that Californians purchase, in their homes or workplaces, or that are released into the environment. By requiring that this information be provided, Proposition 65 enables Californians to make informed decisions about their exposures to these

Proposition 65 enables Californians to make informed decisions about their exposures to these chemicals.

Proposition 65 also prohibits California businesses from knowingly discharging significant amounts of listed chemicals into sources of drinking water.

Proposition 65 requires California to publish a list of chemicals known to cause cancer, birth defects or other reproductive harm. This list, which must be updated at least once a year, has grown to include approximately 900 chemicals since it was first published in 1987.

• What types of chemicals are on the Proposition 65 list?

The list contains a wide range of naturally occurring and synthetic chemicals that include additives or ingredients in pesticides, common household products, food, drugs, dyes, or solvents. Listed chemicals may also be used in manufacturing and construction, or they may be byproducts of chemical processes, such as motor vehicle exhaust.

• What does a warning mean?

If a warning is placed on a product label or posted or distributed at a workplace, a business, or in rental housing, the business issuing the warning is aware or believes that it is exposing individuals to one or more listed chemicals.

By law, a warning must be given for listed chemicals unless the exposure is low enough to pose no significant risk of cancer or is significantly below levels observed to cause birth defects or other reproductive harm.

• Where can I get more information on Proposition 65?

If you have specific questions on the administration or implementation of Proposition 65, you can contact OEHHA's Proposition 65 program at P65.Questions@oehha.ca.gov, or by phone at (916) 445-6900.