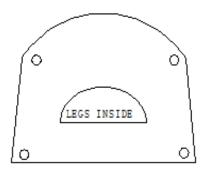
## **ASSEMBLY INSTRUCTIONS**

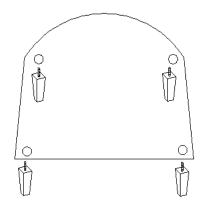
Please identify and locate all assembly parts (see parts list) before discarding any packing materials.

Some parts may have become loose during transit.

Step 1: BACK CUSHION ASSEMBLY INSTRUCTION

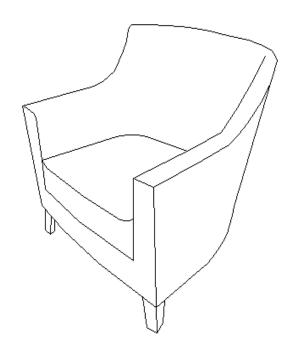
TWO PERSON ASSEMBLY INSERT THE TOP OF MOTION SOFA INTO THE BASE OF MOTION SOFA ON BOTH SIDES AT THE SAME TIME FOR QUICK AND EASY ASSEMBLY.





Complete: CONGRATULATIONS ON YOUR

ASSEMBLE SUCCESS.



PARTS LIST			
NO	SKETCH	DESCRIPTION	QTY
1		LEGS	4PCS
2		BODY	1PC
3			
4			

MADE IN CHINA