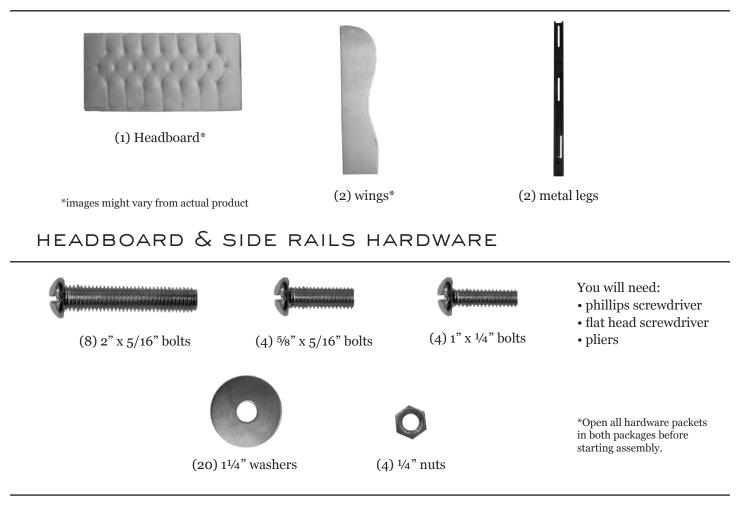


HEADBOARD COMPONENTS

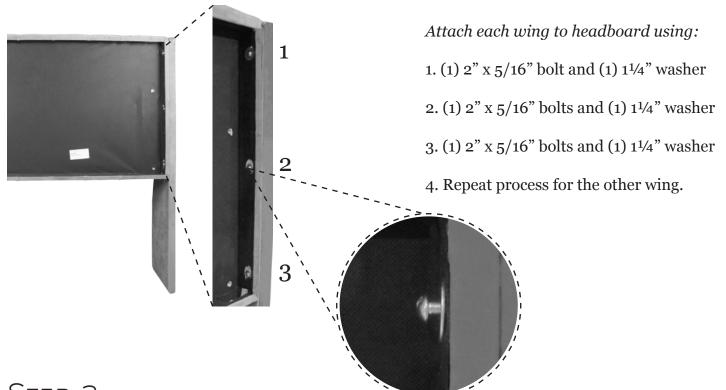


IF YOU HAVE ANY QUESTIONS, PLEASE CALL US


LIMITED WARRANTY

We guarantee our upholstered furniture against defects in construction for a period of one (1) year. When a structural defect is brought to our attention, we will repair or replace it at our option at no charge to the customer (includes parts and labor, not transportation costs). Fabric wearability for upholstered furniture is not covered by the warranty. Vacuum for regular cleaning.

PLEASE DISPOSE OF PLASTIC BAG (S) AND CARTON (S) RESPONSIBLY.



Step 2



Insert metal legs through the holes in the headboard. Make sure that you place the correct leg facing "Out."

Attach each metal leg to the headboard using (2) $\frac{5}{8}x \frac{5}{16}$ bolts and (2) $\frac{1}{4}$ washers for each leg.