8000 SQUARED DECORATIVE GRAB BARS

Meticulously Designed With The User In Mind



100% STAINLESS STEEL CONSTRUCTION

- Rounded edge stainless steel bar
- · Solid stainless steel decorative cover flanges
- Adjustable multi-screw stainless steel mounting brackets
- Premium stainless steel mounting hardware


SOFT TO THE TOUCH EDGES

- Increases the grippable surface area of the product. Providing better grip, comfort and safety
- · Meets and exceeds ANSI requirements for rounded edges on square grab bars


EXCEEDS ADA & ANSI REQUIREMENTS

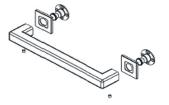


PART NUMBERS	FINISH
8012-BP	Bright Polished
8016-BP	Bright Polished
8018-BP	Bright Polished
8024-BP	Bright Polished
8036-BP	Bright Polished
8042-BP	Bright Polished
8048-BP	Bright Polished
8012-SS	Satin Stainless
8016-SS	Satin Stainless
8018-SS	Satin Stainless
8024-SS	Satin Stainless
8036-SS	Satin Stainless
8042-SS	Satin Stainless
8048-SS	Satin Stainless









INSTALLATION:

Attach mounting bracket to the wall with the provided screws. Slide flange and grab bar over the wall bracket and secure with provided stainless steel set screws. This grab bar has been designed to be secured to the wall with at least two screws per mounting bracket giving you the strongest squared decorative grab bar on the market. It also has .20" of adjust-ability for an easy installation.

WOOD BLOCKING REQUIRED

Limited Warranty: